



63204

Material

High tensile stainless steel (316L), strength class >8. Supplied with CE certificate.

Technical Notes

Double articulation, very low overhang for improved safety, large support surface. For use in temperatures from -20°C to +200°C. Can be used in lower or higher temperatures,

but this affects the load rating - please ask for more information.

Longer or shorter thread lengths can be

supplied but please consult our technical department for this information if required.

Please refer to our technical information pages when specifying and/or using.

Tips

Double articulation allows perfect alignment with the sling. With "automatic" position recovery system for best orientation to sling direction. Tighten by hex. key or spanner.

Important Notes

The thread diameter and depth must be appropriate to the material into which it will be installed:

Steel (min. ST37) - 1 x thread dia.

Cast iron - 1.25 x thread dia.

Aluminium - 2 x thread dia.

Other light metals - 2.5 x thread dia.

Tolerance of male thread to be 6G (metric) or UNC-2B (inch).

Please refer to the safety documentation before using this part.

Supplied with certificate and operating

Order No.	Load tonnes (t) max.	d ₁ tol. 6g (tol. 2A)	h ₁ & I _{max.}	w_1	h ₂	h ₃	h ₄	h ₅	d ₂	w ₂	A/F	Safety factor	Torque to Nm	Weight kg
63204.W0008	0.3	M 8x 1,25	43	76	13	40	53	17	45	38	20	4	6	0.9
63204.W0010	0.5	M10x1,50	43	76	13	40	53	17	45	38	20	4	10	0.9
63204.W0012	0.8	M12x1,75	43	76	13	40	53	17	45	38	20	4	15	0.9
63204.W0014	1.0	M14x2,00	43	76	13	40	53	17	45	38	20	4	30	0.9
63204.W0016	1.5	M16x2,00	43	76	13	40	53	17	45	38	20	4	50	0.9
63204.W0018	1.5	M18x2,50	62	115	19	55	83	25	58	56	24	4	70	2.6
63204.W0020	1.6	M20x2,50	62	115	19	55	83	25	58	56	24	4	100	2.6
63204.W0022	2.2	M22x2,50	62	115	19	55	83	25	58	56	24	4	120	2.6



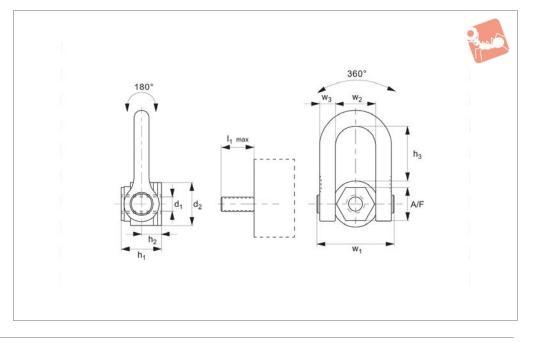
Lifting Points & Shackles

Stainless Double Swivel Nuts





63214



Material

High tensile stainless steel (316L), strength class >8. Supplied with CE certificate.

Technical Notes

Double articulation, very low overhang for improved safety, large support surface. For use in temperatures from -20°C to +200°C. Can be used in lower or higher temperatures,

but this affects the load rating - please ask for more information.

Please refer to our technical information pages when specifying and/or using.

Tips

Double articulation allows perfect alignment with the sling.
With "automatic" position recovery system for best orientation to sling direction.
Tighten by hex. key or spanner.

Important Notes

The thread diameter and depth must be appropriate to the material into which it

will be installed:

Steel (min. ST37) - 1 x thread dia.

Cast iron - 1.25 x thread dia.

Aluminium - 2 x thread dia.

Other light metals - 2.5 x thread dia.
Tolerance of male thread to be 6G (metric)

Tolerance of male thread to be 6G (metric or UNC-2B (inch).

Please refer to the safety documentation before using this part.

Supplied with certificate and operating instructions.

Order No.	Load tons (t) max.	d ₁ 6H (tol. 2A)	h ₁ & l ₁ max.	w_1	h ₂	h ₃	d ₂	w ₂	w ₃	A/F	Safety factor	Torque to Nm	Weight kg
63214.W0024	2.7	M24x3,0	66	149	31	98	70	73	30	50	4	160	5.8
63214.W0030	3.5	M30x3,5	66	149	31	98	70	73	30	50	4	250	5.8
63214.W0033	3.5	M33x3,5	66	149	31	98	70	73	30	50	4	250	5.8
63214.W0036	5.0	M36x4,0	66	149	31	98	70	73	30	50	4	320	5.8
63214.W0125	(7.500)	(UNC 1 1/4"-7)	66	149	31	98	70	73	30	50	4	200	5.4



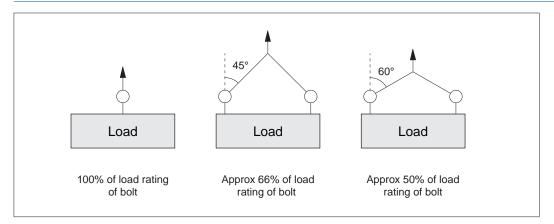


Wixroyd Swivel Lifting Rings

product information

Materials Handling

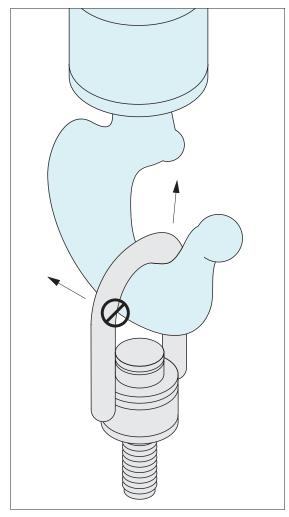
General product information



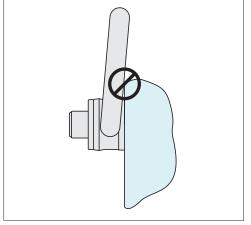
Lifting angles

For full information on lifting arrangements see technical pages

Installation information

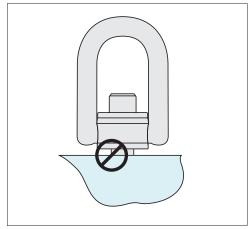


Never use an oversized hook or other lifting device which will pry or tend to open the "U" shaped bar on centre pull hoist rings.



After installation, check the hoist ring to be sure it swivels and pivots freely in all directions.

The side of the ring must not contact anything.



Always ensure full thread engagement when installing hoist rings.



ov-W63020-AP4002-T-W63210-AP4022-T-a-rnh- Updated -28-10-2022

Materials Handling

Wixroyd Swivel Lifting Rings

product overview



Instructional Overview

Operating instructions

Note: The full thread must be engaged. Longer thread lengths can be supplied on request or a bolt and washer/nut combination can be used.

- Ensure all lifting bolts are CE marked.
- Ensure they are handled by qualified personnel.
- Refer to the operating instructions particularly with regards to product selection, any possibility of the load swivelling, the effect of lifting angles on the load capacity (see relevant tables), etc.
- Never allow any personnel underneath a suspended load.
- Always heed the load rating of the lifting bolt.
- Always perform a visual inspection of the lifting rings prior to use. Checking for any damage to thread and/or swivelling system. Check for wear or corrosion, signs of stress or bending.
- Ensure a yearly full service inspection is performed.
- Always ensure the full bottom face of the lifting bolts is in contact with a smooth, square surface.
- Ensure bolt is tightened to the correct torque.
- Ensure full and unrestricted movement of the lifting ring in all directions.
- Before each lift ensure the correct orientation of the shackle in the lift direction.
- Avoid using our standard steel lifting rings in corrosive environments eq. sandy, chemical, acid, moisture etc. In this case consider using our stainless steel lifting rings.
- Note the thread length requirements:
 - 1 x thread diameter for steel (ST37 min.).
 - 1.25 x thread diameter for cast iron.
 - 2 x thread diameter for aluminium.
 - 2.5 x thread diameter for other light metals.
 - If fixing into low resistance material it is better to allow for a bigger diameter thread to compensate for the lower material resistance.

Temperature extremes

-40°C to -20°C Load rating reduces by 20%. +200°C to +300°C Load rating reduces by 10%. +300°C to +400°C Load rating reduces by 25%.

Rugged environments



For harsh environments we recommend the use of our stainless steel lifting rings.



63210 - Threads M30 -M45Loads 3,5 tons - 6 tons.

Certificate of Conformity



Benefits of Swivel Lifting Rings Over Lifting Rings





Single swivel - threads M8 - M48 loads 0,3 tons - 15 tons

/

Pros

Individual CE certification

CE marked

100% physical check

Proof load test of 2.5 x load limit

Safety factor 5x stated load

100% traceability with individual marking

Complies with 2006/42/CE Axial load Max. load bearing 90° Max. lateral load 90° Swivel loads Forces across lifting ring plane (double and triple swivel type)



Double swivel - threads M4 - M loads 0,05 tons - 50 tons

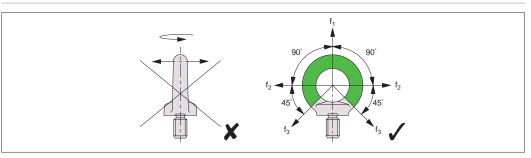


	•	
1100	Triple swivel - threads M8 - M56 loads 0,3 tons - 22 tons	
	Cons	

Swivel lifting rings

Our swivel lifting rings fully comply with the EC directive 2006/42/EC. They are CE marked and are supplied with a Certificate of Conformity. There is a 100% check on anti-cracking, a proof load test of 2.5 x load limit and a safety factor of 5 on most parts. Each ring is individually marked to ensure full product traceability.

The Swivel Lifting Rings come in three main forms depending on the number of axis required to swivel. The most popular type is the double swivel rings.

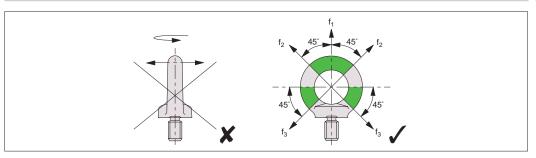


	Pros		Cons
✓	CE marked	×	Individual CE certification
✓	Axial load	X	Shear tension
1	Max. load bearing 90°	×	Swivel loads
✓	Max. laterial load 90°	×	Forces across lifting ring plane

High tensile lifting rings

The High-tensile lifting bolts are similar to the standard lifting bolts but are rated at higher loads and can lift loads at up to 90° from the thread. They are not meant for loads that might swivel.

Important Note: Forces must act in the direction of the lifting ring plane.



	Pros		Cons
✓	CE marked	×	Individual CE certification
✓	Axial load	×	Shear tension
✓	Max. load bearing 45°	×	Swivel loads
✓	Max. laterial load 45°	×	Forces across lifting ring plane

Important Note: Forces must act in the direction of the lifting ring plane.



These are CE marked and are available with male or female threads in either steel or stainless steel (A4 AISI 316). They are meant only for axial loads, or load bearing or lateral loads at a maximum of 45° from the thread. They are not for use under shear tension or loads (across the thread), nor for loads likely to swivel.

Applied forces must act in the direction fo the eye bolt plane, do not apply forces across the eye bolt plane.



ov-W63020-AP4002-T-W63210-AP4022-T-c-rnh- Updated -28-10-2022

Single Swivel Lifting Rings

max. load rating - per lifting configuration





63020 Male

Lifting configuration Image: Proper property of the p													
Lifting angle 0° 0° 90° 90° 45° 60° 45° 60° Thread Maximum load rating for given lifting configuration M8 tons 0,30 0,60 0,30 0,60 0,40 0,30 0,60 0,30 M10 tons 0,60 1,20 0,60 1,20 0,80 0,60 1,30 0,60 M12 tons 1,00 2,00 1,00 2,00 1,40 1,00 2,10 1,00 M16 tons 1,60 3,20 1,60 3,20 2,20 1,60 3,40 1,60 M20 tons 2,50 5,00 2,50 5,00 3,50 2,50 5,30 2,50 M24 tons 4,00 8,00 4,00 8,00 5,60 4,00 8,40 4,00 M30 tons 6,30 12,60 6,30 12,60 8,80 6,30 13,20 6,30 M36				ф ф Р	P	↑	P						
Thread Maximum load rating for given lifting configuration M8 tons 0,30 0,60 0,30 0,60 0,40 0,30 0,60 0,30 M10 tons 0,60 1,20 0,60 1,20 0,80 0,60 1,30 0,60 M12 tons 1,00 2,00 1,00 2,00 1,40 1,00 2,10 1,00 M16 tons 1,60 3,20 1,60 3,20 2,20 1,60 3,40 1,60 M20 tons 2,50 5,00 2,50 5,00 3,50 2,50 5,30 2,50 M24 tons 4,00 8,00 4,00 8,00 5,60 4,00 8,40 4,00 M30 tons 6,30 12,60 6,30 12,60 8,80 6,30 13,20 6,30 M36 tons 10,00 20,00 10,00 20,00 14,00 10,00 21,00 10,00 <t< th=""><th>No. of rings</th><th></th><th>1</th><th>2</th><th>1</th><th>2</th><th>2</th><th>2</th><th>4</th><th>4</th></t<>	No. of rings		1	2	1	2	2	2	4	4			
M8 tons 0,30 0,60 0,30 0,60 0,40 0,30 0,60 0,30 M10 tons 0,60 1,20 0,60 1,20 0,80 0,60 1,30 0,60 M12 tons 1,00 2,00 1,00 2,00 1,40 1,00 2,10 1,00 M16 tons 1,60 3,20 1,60 3,20 2,20 1,60 3,40 1,60 M20 tons 2,50 5,00 2,50 5,00 3,50 2,50 5,30 2,50 M24 tons 4,00 8,00 4,00 8,00 5,60 4,00 8,40 4,00 M30 tons 6,30 12,60 6,30 12,60 8,80 6,30 13,20 6,30 M36 tons 10,00 20,00 14,00 10,00 21,00 10,00 M42 tons 12,50 25,00 12,50 25,00 17,50 <	Lifting angle		0°	0°	90°	90°	45°	60°	45°	60°			
M10 tons 0,60 1,20 0,60 1,20 0,80 0,60 1,30 0,60 M12 tons 1,00 2,00 1,00 2,00 1,40 1,00 2,10 1,00 M16 tons 1,60 3,20 1,60 3,20 2,20 1,60 3,40 1,60 M20 tons 2,50 5,00 2,50 5,00 3,50 2,50 5,30 2,50 M24 tons 4,00 8,00 4,00 8,00 5,60 4,00 8,40 4,00 M30 tons 6,30 12,60 6,30 12,60 8,80 6,30 13,20 6,30 M36 tons 10,00 20,00 14,00 10,00 21,00 10,00 M42 tons 12,50 25,00 12,50 25,00 17,50 12,50 26,30 12,50	Thread			Maximum load rating for given lifting configuration									
M12 tons 1,00 2,00 1,00 2,00 1,40 1,00 2,10 1,00 M16 tons 1,60 3,20 1,60 3,20 2,20 1,60 3,40 1,60 M20 tons 2,50 5,00 2,50 5,00 3,50 2,50 5,30 2,50 M24 tons 4,00 8,00 4,00 8,00 5,60 4,00 8,40 4,00 M30 tons 6,30 12,60 6,30 12,60 8,80 6,30 13,20 6,30 M36 tons 10,00 20,00 10,00 20,00 14,00 10,00 21,00 10,00 M42 tons 12,50 25,00 12,50 25,00 17,50 12,50 26,30 12,50	M8	tons	0,30	0,60	0,30	0,60	0,40	0,30	0,60	0,30			
M16 tons 1,60 3,20 1,60 3,20 2,20 1,60 3,40 1,60 M20 tons 2,50 5,00 2,50 5,00 3,50 2,50 5,30 2,50 M24 tons 4,00 8,00 4,00 8,00 5,60 4,00 8,40 4,00 M30 tons 6,30 12,60 6,30 12,60 8,80 6,30 13,20 6,30 M36 tons 10,00 20,00 10,00 20,00 14,00 10,00 21,00 10,00 M42 tons 12,50 25,00 12,50 25,00 17,50 12,50 26,30 12,50	M10	tons	0,60	1,20	0,60	1,20	0,80	0,60	1,30	0,60			
M20 tons 2,50 5,00 2,50 5,00 3,50 2,50 5,30 2,50 M24 tons 4,00 8,00 4,00 8,00 5,60 4,00 8,40 4,00 M30 tons 6,30 12,60 6,30 12,60 8,80 6,30 13,20 6,30 M36 tons 10,00 20,00 10,00 20,00 14,00 10,00 21,00 10,00 M42 tons 12,50 25,00 12,50 25,00 17,50 12,50 26,30 12,50	M12	tons	1,00	2,00	1,00	2,00	1,40	1,00	2,10	1,00			
M24 tons 4,00 8,00 4,00 8,00 5,60 4,00 8,40 4,00 M30 tons 6,30 12,60 6,30 12,60 8,80 6,30 13,20 6,30 M36 tons 10,00 20,00 10,00 20,00 14,00 10,00 21,00 10,00 M42 tons 12,50 25,00 12,50 25,00 17,50 12,50 26,30 12,50	M16	tons	1,60	3,20	1,60	3,20	2,20	1,60	3,40	1,60			
M30 tons 6,30 12,60 6,30 12,60 8,80 6,30 13,20 6,30 M36 tons 10,00 20,00 10,00 20,00 14,00 10,00 21,00 10,00 M42 tons 12,50 25,00 12,50 25,00 17,50 12,50 26,30 12,50	M20	tons	2,50	5,00	2,50	5,00	3,50	2,50	5,30	2,50			
M36 tons 10,00 20,00 10,00 20,00 14,00 10,00 21,00 10,00 M42 tons 12,50 25,00 12,50 25,00 17,50 12,50 26,30 12,50	M24	tons	4,00	8,00	4,00	8,00	5,60	4,00	8,40	4,00			
M42 tons 12,50 25,00 12,50 25,00 17,50 12,50 26,30 12,50	M30	tons	6,30	12,60	6,30	12,60	8,80	6,30	13,20	6,30			
	M36	tons	10,00	20,00	10,00	20,00	14,00	10,00	21,00	10,00			
M48 tons 15,00 30,00 15,00 30,00 21,00 15,00 31,50 15,00	M42	tons	12,50	25,00	12,50	25,00	17,50	12,50	26,30	12,50			
	M48	tons	15,00	30,00	15,00	30,00	21,00	15,00	31,50	15,00			

Important Note: Table shows the maximum load rating for a given lifting configuration (NOT maximum load rating per individual lifting ring).





Wixroyd Swivel Lifting Rings & Lifting Bolts

introduction



Swivel lifting rings



Single swivel - threads M8 - M48 loads 0,3 tons - 15 tons



Double swivel - threads M4 - M100 loads 0,05 tons - 50 tons



Triple swivel - threads M8 - M56 loads 0,3 tons - 22 tons

Our swivel lifting rings fully comply with the EC directive 2006/42/EC. They are CE marked and are supplied with a Certificate of Conformity. There is a 100% check on anti-cracking, a proof load test of 2.5 x load limit and a safety factor of 5 on most parts. Each ring is individually marked to ensure full product traceability.

The Swivel Lifting Rings come in three main forms depending on the number of axis required to swivel. The most popular type is the double swivel rings.




Stainless (316L) Steel



Steel and stainless steel (316) versions

Product marking





A swivel lifting rings that complies with 2006/42/CE



ov-W63020-AP4002-T-W63750-A-T-swivel-lifting-rings-lifting-bolts-introduction-rnh- Updated -28-10-2022