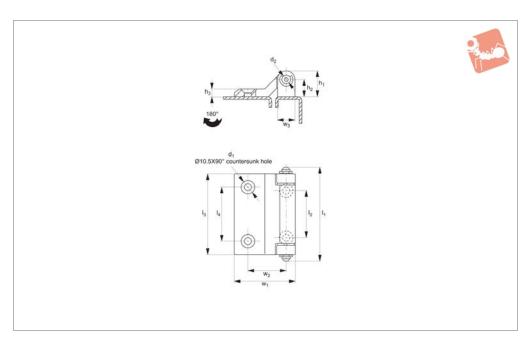


# Off-Set Mount Hinge bolt-on - zinc







**S2030** 

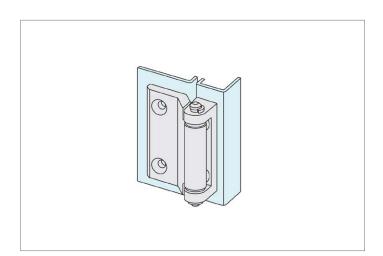
### Material

Body: die cast zinc, black powder coated. Pin: steel, nickel plated.

### **Technical Notes**

Opening angle 180°. Mount via M5 screw (not supplied).

Order No.	Finish	$h_1$	h <sub>2</sub>	h <sub>3</sub>	$I_1$	12	l <sub>3</sub>	l <sub>4</sub>	$w_1$	$W_2$	w <sub>3</sub>	F <sub>x</sub> N	F <sub>y</sub> N	$d_1$	$d_2$
S2030.AW0030	Black Coated	18	13	6	70	35	60	40	45	28.7	13	55	75	5.5	6.5







## **Mounting of Concealed Hinges**

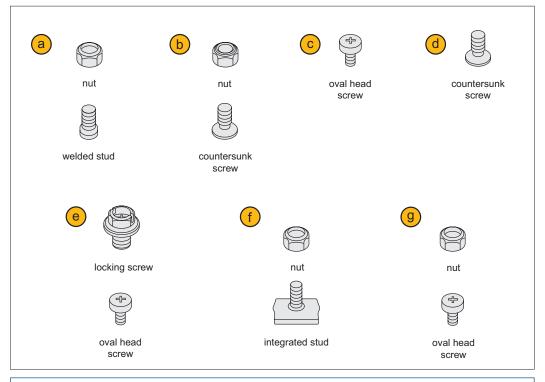
mounting options



### A variety of mounting methods are available!

### **Mounting** combinations

Wixroyd concealed hinges can be mounted in a variety of ways using additional nuts and bolts.



Important Note: Refer to individual product pages for suitable mounting options. If you have any problems please contact our Technical Sales Team.

### **Mounting example**

2

In the example, mounting option 2, a nut with a countersunk screw, is used to mount the hinge onto the enclosure body.

